

LANDSCAPE

MATERIAL PALETTE



CONTENTS

HARD LANDSCAPE

CONCRETE

INSITU CONCRETE SLABS

TIMBER DECKS

PAVING

STEPS

SOFT LANDSCAPE

MULCH & PEBBLES

LAWNS & EDGING

ARTIFICIAL LAWNS

STRUCTURAL

RETAINING WALLS

FEATURE WALLS

GATES

TIMBER SCREENS

ARTISTIC SCREENS

FENCING

POOL FENCING & SURROUND

SHADE STRUCTURES

PERGOLAS

FEATURES

WATER FEATURES

FIRE PLACES


SCULPTURES & POTS

VEGE PLANTERS & CLIMBING FRAMES

LIGHTING









CONCRETE IN-SITU CONCRETE



PINE

A pale coloured timber with wide distinguishable growth rings. Not Naturally durable so it requires regular oiling or staining.



KWILA

A dark red hardwood, which will age to driftwood grey if left to weather. The texture is moderately coarse with a straight even grain. Drys slowly with a low shrinkage factor. Be aware of leeching for the first few months which can stain surrounding surfaces.



VITEX

Vitex is a very durable hardwood with a pale yellowish to creamy-grey appearance. The grain can vary providing a natural look with a fine texture.



KARAPA

Garapa is a light yellow to honey-brown colour with a very fine texture. It is a very durable timber that resists rot and decay. The timber has a high silica content, is scratch resistant and does not bleed.



MACROCARPA

A light blonde-coloured softwood. The grain and course texture makes it suitable for rustic and coastal settings.



MAHOGANY

Colour can range from pinkish-red to orange-browns. Close, straight grain makes it resistant to splintering



GROUTED CONCRETE PAVING



TILES



OFFSET PAVING



STRIP PAVING



TERRAZZO PAVING



STONE TILES



STANDARD CONCRETE PAVERS



BASALT SET PAVING

PAVING



PERMEABLE PAVING



STONE CRAZY PAVING



STEPPING STONES



STEPPING PAVERS

TIMBER DECKS



FOREST FLOOR MULCH **RIVER PEBBLE 7-13mm** MIXED RIVER PEBBLE MANGATANGI PEBBLE 40-80mm & REHARVEST BLACK MULCH MEDIUM RIVER PEBBLE 20-70mm 200mm NATURAL PAVING **WAIKATO FLECK** MANGATANGI PEBBLE 3-5mm & 5-20mm WHITE CHIP HOGGIN MIXED WITH BOULDERS

STEPS MULCH & PEBBLE TYPES





























ARTIFICIAL TURF





SEATING





RETAINING WALLS FEATURE WALLS














TIMBER PALING



HARDWOOD SLAT






















GATES TIMBER SCREENS




















TRADITIONAL PALING





FENCING ARTISTIC SCREENS






























SIDE SCREENS

AWNINGS

LOUVRES





PERGOLAS WATER FEATURES




































FIREPLACES SCULPTURE & POTS



MACROCARPA



PINE T&G



CONCRETE BLOCK



PRE MADE MACROCARPA

VEGETABLE PLANTERS













EYELID







POLE MOUNT



INGROUND



PATH LIGHT





WALL MOUNT





BOLLARD



LED



LIGHTING